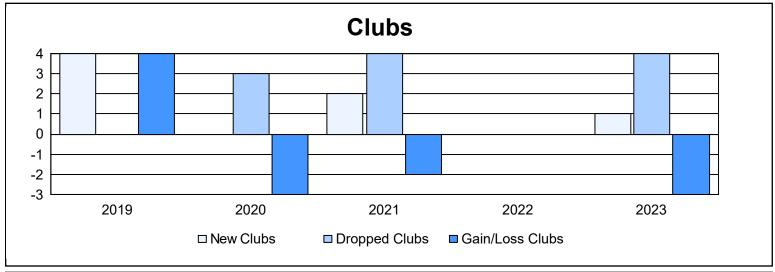
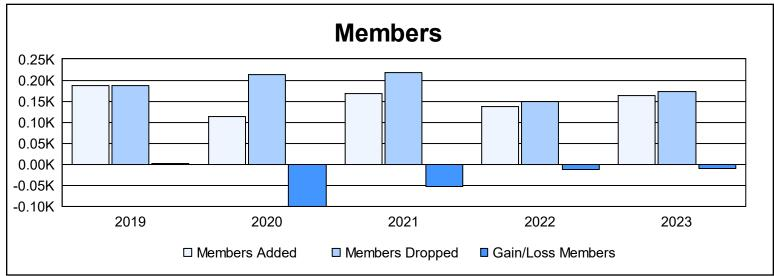
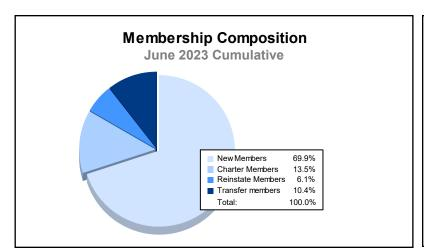
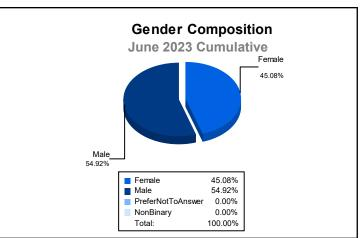
District 4 C6 As of June 2023 Cumulative

Year	New Clubs	Dropped Clubs	Gain/ Loss Clubs	New Members	Charter Members	Reinstate Members	Transfer Members	Total Member Added	Total Members Dropped	Gain/ Loss Members
2018-2019	4	0	4	89	84	10	4	187	186	1
2019-2020	0	3	-3	87	18	5	3	113	213	-100
2020-2021	2	4	-2	97	61	2	7	167	219	-52
2021-2022	0	0	0	124	5	2	5	136	148	-12
2022-2023	1	4	-3	114	22	10	17	163	172	-9
Average	1	2	-1	102	38	6	7	153	188	-34









MBR0065 Page 2 of 2 5/10/2024 0:26:51PM